# RADA PULSE 125 OPERATING SYSTEM







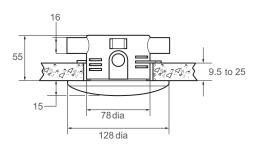




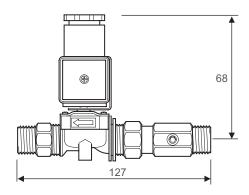
- WRAS Approved
- Hygiene 'non-touch' automatic urinal flushing
- Ceiling mounted sensor for 'non-touch' control of a single urinal
- Programmable flush times provides flexibility and greater economy
- Automatic duty flush when building unoccupied
- All elements linked via safe extra low voltage (12 Volts) supply
- For use with Rada Pulse Control Box system



# Dimensions (mm)



Specify as: Rada Pulse 125 Operating System (1.1495.066)
Each urinal bowl to be served by one Rada Pulse 125 Operating
System ceiling mounted flow control. Complete with concealed
passive infra-red sensor and ½" solenoid valve with isolator and filter.



Cromwell Road Cheltenham Gloucestershire GL52 5EP **Specification Enquiries** 

Tel: 0844 571 1777 Fax: 0844 472 3076

 ${\it Email: rada\_technical@mirashowers.com}$ 

www.radacontrols.com



# TECHNICAL SPECIFICATION

#### Installation and Maintenance

Please refer to the appropriate Product Manual.

When the design of today's washrooms require higher levels of hygiene and energy savings, Rada provide the solution.

The sensor is recessed into false ceilings or ceiling tiles, and is supplied with a conduit box, front fixings, plate and cover screws.

The solenoid valve should be accessible for maintenance purposes. Supplied complete with integral isolator and filter.

For details of the Rada Pulse Control Box, refer to the applicable datasheet. Each Rada Pulse Control Box will accommodate a maximum of 10 operating systems.

#### **Approvals**

CE Approved.

WRAS approved (Water Regulations Advisory Scheme)
Designed, manufactured and supported in accordance with accredited
BS EN ISO 9001:2008 Quality Management Systems and
BS EN ISO 14001:2004 Environmental Management Systems.

#### Operation

When the sensor is activated the Rada Pulse Control Box may provide a pre-flush (if required). The Rada Pulse Control Box then waits for a period of inactivity before operating the solenoid valve.

The solenoid valve opens - allowing water to flow through the outlet.

The duration of the flow for each outlet can be individually preset, via the Rada Pulse Control Box, ensuring optimum saving of water and energy.

### **Materials**

Base: ABS, Cover: Polycarbonate.

Solenoid Valve: Body material fibreglass polymide.

# **Flush Timing**

The operating systems are programmed remotely , via the Hand Held Programmer. The programmer is simply plugged into the control box then used to either set up or adjust the flow timings using the easy to follow menu structure.

The programmer can be removed after adjustment to prevent unwanted tampering.

### **Pressures**

Solenoid valve: 0.2 - 10 bar (20 - 1000 kPa).

# **Electrical Specification**

Protection class: Sensor, electronic module IP55. Supply voltage: 12V AC + 10% 50/60 HZ,

via Rada Pulse Control Box.

Operating ambient temperature range: 0°C - 40°C.

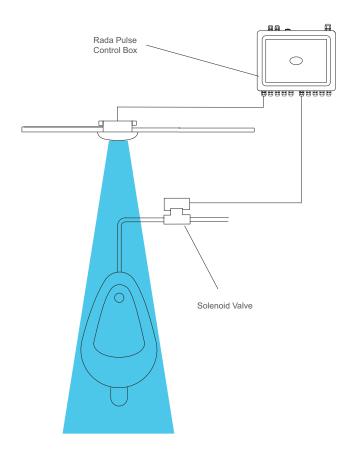
Maximum humidity: 80%.

Wiring from sensor to control box: 2 core PVC covered cable,

3.0 m supplied.

Sensor range: between 0.50 and 2.5 metres.

#### **Operation Schematic**





Cromwell Road, Cheltenham Gloucestershire, GL52 5EP

### Specification Enquiries

Tel: 0844 571 1777, Fax: 0844 472 3076 Email: rada\_technical@mirashowers.com www.radacontrols.com

### Rada is a registered trademark of Kohler Mira Limited.

The company reserves the right to alter product specification without notice. © January 2012 Kohler Mira Limited. All rights reserved.

No part of this document, or any accompanying document, may be reproduced or transmitted in any form or by any means, including photocopying or electronically, without the permission of Kohler Mira Limited.





